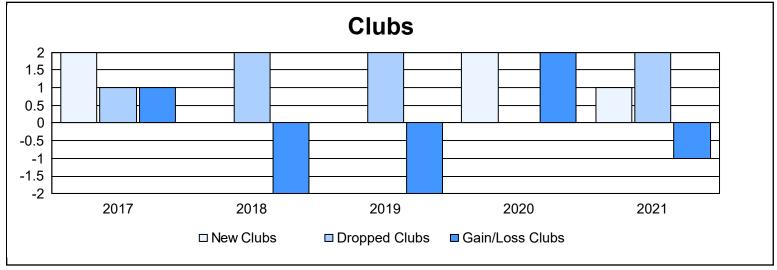
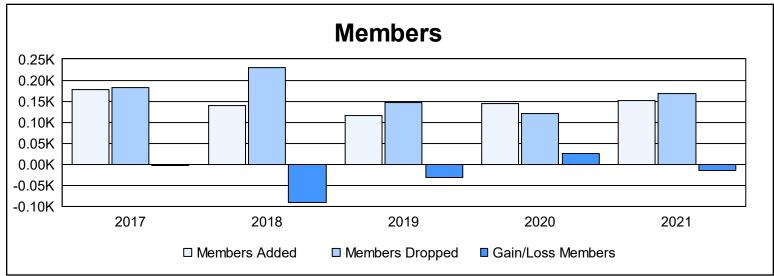
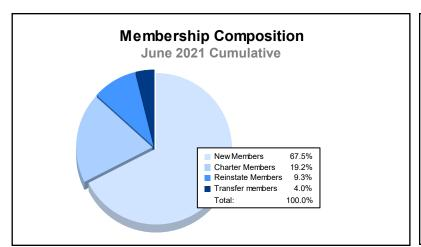
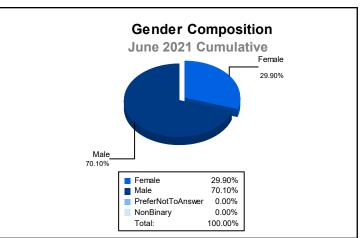
District 20 N As of June 2021 Cumulative

Year	New Clubs	Dropped Clubs	Gain/ Loss Clubs	New Members	Charter Members	Reinstate Members	Transfer Members	Total Member Added	Total Members Dropped	Gain/ Loss Members
2016-2017	2	1	1	111	50	6	11	178	182	-4
2017-2018	0	2	-2	119	3	12	5	139	230	-91
2018-2019	0	2	-2	99	0	6	11	116	147	-31
2019-2020	2	0	2	71	60	8	6	145	120	25
2020-2021	1	2	-1	102	29	14	6	151	167	-16
Average	1	1	0	100	28	9	8	146	169	-23









MBR0065 Page 2 of 2 5/10/2022 2:54:39AM